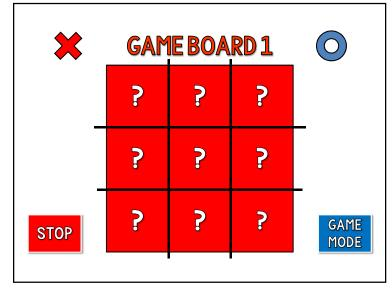
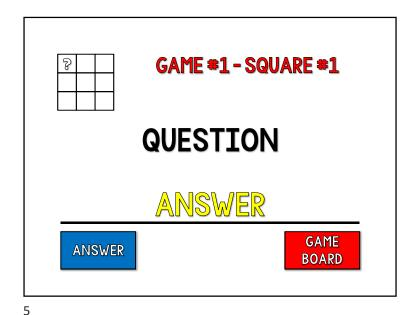


**HOW TO PLAY** • There are 4 games: •If the answer is said correct, click on • Game I the team's respective letter (X or 0). • Game 2 •If the answer is wrong, give it to other • Game 3 • Game 4 •Click on the correct O or X. • Like regular Tic-Tac-Toe, try to •When clicking on the "O", click on it, NOT IN THE CENTER! get 3 in a row to win. •Click "Stop" to end the game. • Click on a square to go to your •Click "Game Mode" to choose the game first question. mode. GO

2





GAME #1 - SQUARE #2

QUESTION

ANSWER

GAME

GAME

GAME

BOARD

D CAME #1 \_ COLLADE #9

GAME #1 - SQUARE #3

**QUESTION** 

ANSWER

ANSWER

7

GAME BOARD

**QUESTION** 

GAME #1 - SQUARE #4

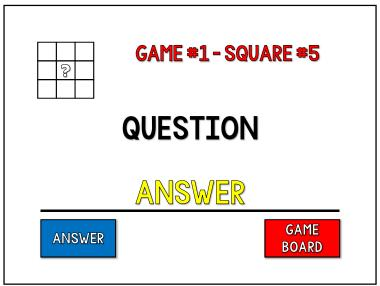
ANSWER

ANSWER

GAME BOARD

9

By purchasing this product, you agree not to share, resell, copy, or alter this product in anyway. You agree not share without the purchase of multiple licenses. All sales final.



GAME #1 - SQUARE #6

QUESTION

ANSWER

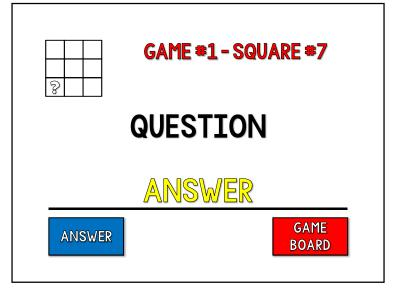
GAME

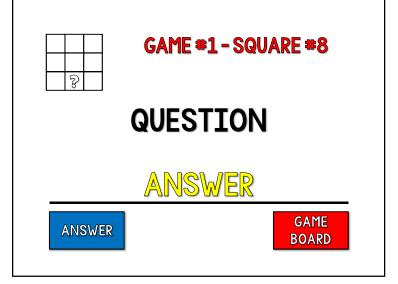
GAME

GAME

BOARD

10

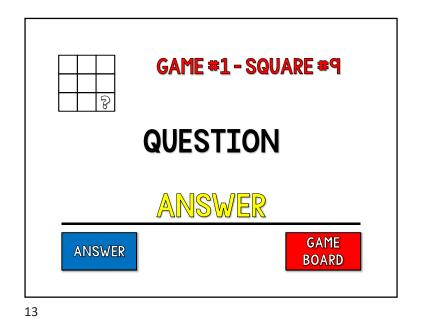




11

15

By purchasing this product, you agree not to share, resell, copy, or alter this product in anyway. You agree not share without the purchase of multiple licenses. All sales final.



14

GAME #2 - SQUARE #1

QUESTION

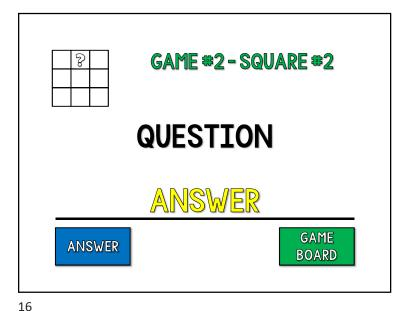
ANSWER

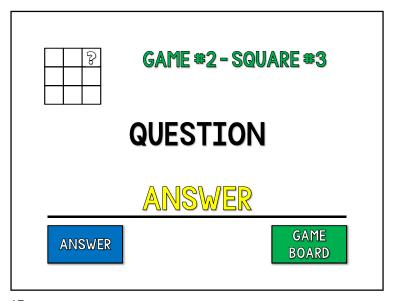
GAME

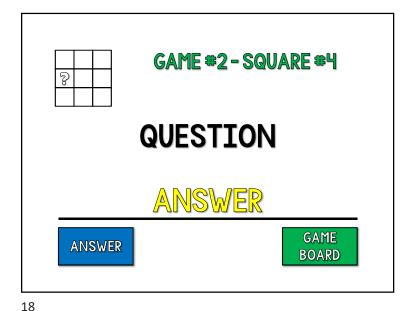
GAME

GAME

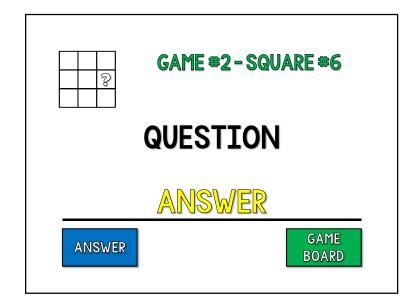
BOARD







17



GAME #2 - SQUARE #5

QUESTION

ANSWER

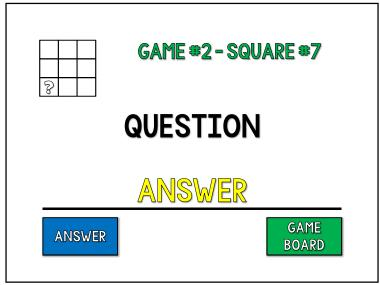
GAME

GAME

GAME

BOARD

19



GAME #2 - SQUARE #8

QUESTION

ANSWER

GAME

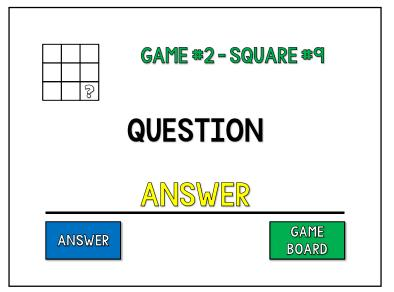
GAME

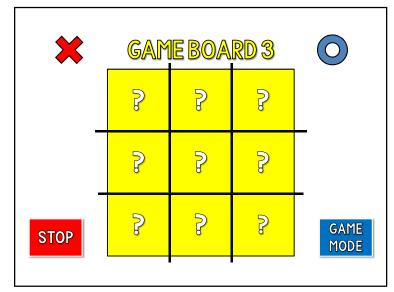
GAME

BOARD

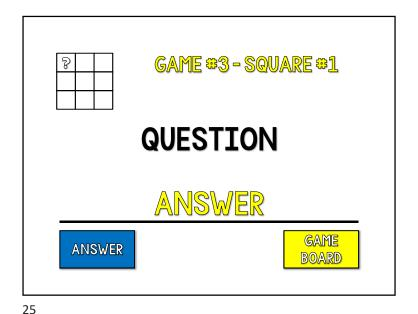
22

21





23



GAME #3 - SQUARE #2

QUESTION

ANSWER

GAME

GAME

GAME

GAME

GAME

BOARD

GAME #3 - SQUARE #3

QUESTION

ANSWER

GAME

GAME

BOARD

GAME #3 - SQUARE #4

QUESTION

ANSWER

GAME

GAME

GAME

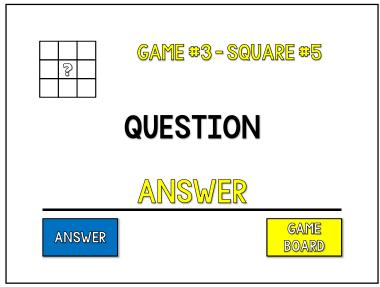
GAME

GAME

BOARD

28

26



GAME #3 - SQUARE #6

QUESTION

ANSWER

GAME

GAME

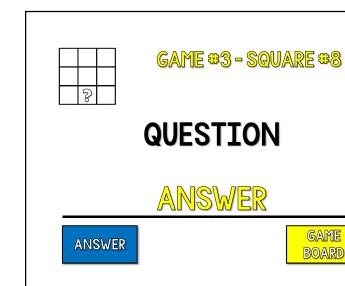
GAME

GAME

GAME

BOARD

29



30

GAME #3 - SQUARE #7

QUESTION

ANSWER

GAME

GAME

GAME

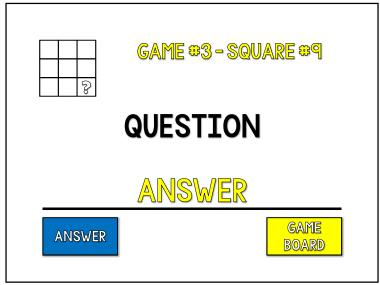
GAME

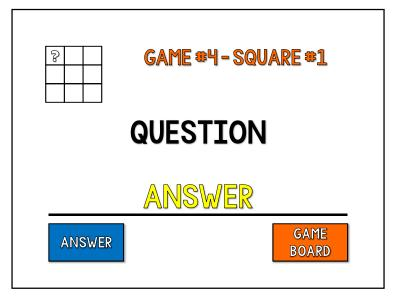
GAME

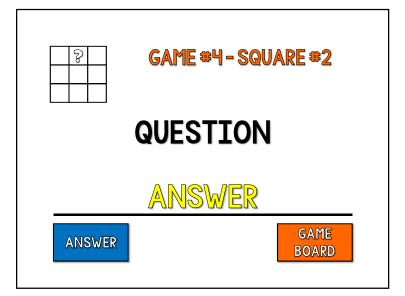
GAME

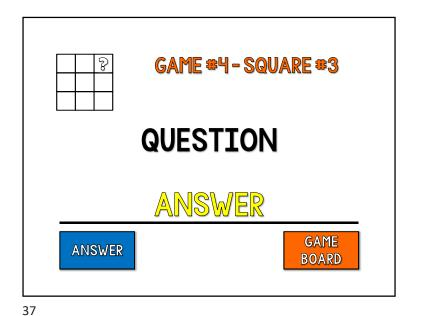
BOARD

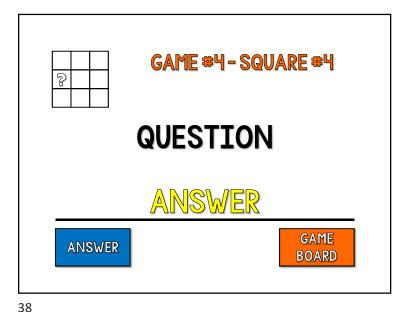
31











GAME #4 - SQUARE #5

QUESTION

ANSWER

GAME

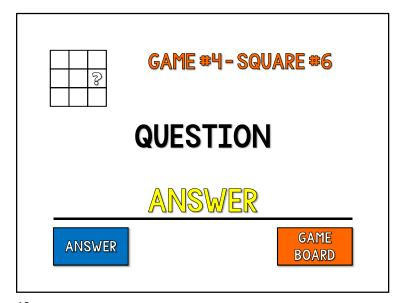
GAME

GAME

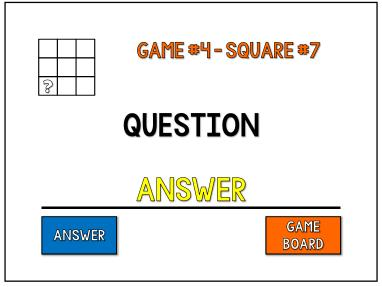
GAME

GAME

BOARD



40



GAME #4-SQUARE #8

QUESTION

ANSWER

GAME

GAME

GAME

BOARD


41

**QUESTION** 

ANSWER

**ANSWER** 

GAME #4 - SQUARE #9



42

THANKS FOR PLAYING!

43

**GAME** 

**BOARD** 

## Terms of Use

By purchasing this license, you agree not to share, resell, copy, or alter this template in any way. This product is nontransferable. You do not own the template. Only the right to create using them in the classroom. YOU MAY NOT CREATE A GAME AND SELL IT IN ANY WAY. A COMMERICAL LICENSE MUST BE PURCHASED FIRST. All games, clip art, and other elements are copyrighted by law. This product may not be distributed or displayed digitally for public view. Failure to comply is a copyright infringement and a violation of the Digital Millennium Copyright Act (DMCA). Clipart and elements found in this product are copyrighted and cannot be extracted and used outside of this file without permission or license.



Clip Art and Fonts by:



45

Enjoy this Find the Star Template that you can use in your classroom.

All the buttons are animated and hyperlinked. All you have to do is input the categories, questions, or answers. At the bottom of each slide, you'll find some handy notes for changing a few things such as font and animations.

Unfortunately, I could not include some of the clip art I used in my games. I've provided a list of TPTers whose clip art I use most often. Feel free to get some clip art from them. All of them do offer some free clip art. =)

There are 2 things that I ask: 1.) Please leave some feedback on my TPT store. 2.) Please do not make a game and sell it yourself. I worked hard trying making this template game just for youl



